

Benchmarking and Shared Practices Program for Utility Facility Managers

Why a Program for Utility Company Facility Managers?

Facility Issues provides facility metric benchmarking services and custom analytic/planning services for those who manage facilities in the Utility Industry. This is the benchmarking group of the International Facility Management Association (IFMA) Utilities Council that has been active since 1995. Participation typically includes leading North American utilities and is open to all those who manage investor-owned, government, municipal, and co-op utility facilities.

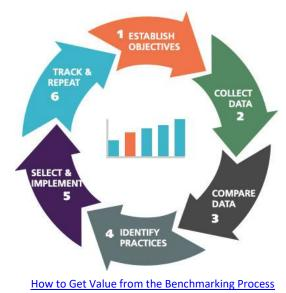
Utility organizations have a wide variety of facilities, some unique to the industry, some typical commercial properties, some critical for infrastructure management, and some that support geographically local operations. Most need to be reliable for 24x7x365 operations

The program has evolved since its start (with refinements and improvements every year) to encompass a full spectrum of metrics for utility properties & operations, and to provide a valuable forum for discussion of emerging issues among utility facility managers.

Utility Council Benchmarking & Metrics Reporting

While facility metrics are useful for all organizations to manage and plan their physical plant, they can be especially useful for utility facility management due to the need to balance asset reliability and cost management in a regulated environment along with other facility management issues.

Benchmarking may be the easiest and most costeffective way to establish a baseline and document how your metrics compare with other leading utilities, whether you self-perform or outsource your facility management services. Our participants use the results to demonstrate responsible performance to regulators, identify opportunities for potential improvement, and as a basis for establishing appropriate space, budget, and staffing forecasts.



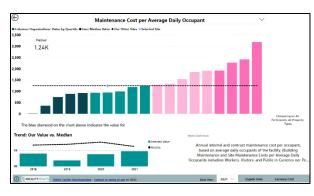
Data Categories Include:

- Organization Demographics
- Organization Staffing
- Organization Costs
- Facility Operations Greenhouse Gas
- Custodial & Waste Practices
- Facility Maintenance & Reliability Practices
- Space & Occupancy Management Practices
- Utility Management Practices

- Property Demographics
- Property Areas
- Property Occupancy and Use
- Property Operating Expenses
- Property Utility Usage, Waste, GHG
- Property Capital Assets & Systems
- Property Work Orders
- and more.

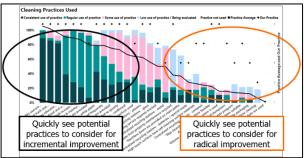


FM BE	ENCHMARKING SURVEY: Utilities	s Council										
Section	A: Organization Info >> Demographics (Re	equired)		Return to Table of Contents								
	ted in this section will be used to identify similar organizat											
	e units of measure or is otherwise used to administer the s This section is required.	survey and is not included in the rep	ports (th	ese are identified and your actual data will not be								
ID	Topic / Question	Your Answer/Data	Units	Clarification								
Administration												
ORG_NAME	Organization name *		Text	Used for administration only.								
ORG_ID	3-6 character acronym to use on the charts (If you wish to customize your code)		Text	OPTIONAL: If you enter a value, it will be the label used on the charts as your sitecode instead of the anoymous one assigned to you. NOTE: Others will see this also.								
		ABOUT YOUR ORGANIZATI	ON									
ORG_TYPE	Type of organization *		List	Select the one category that best describes the primary industry/focus of your organization.								
ONS_FM	Where does the facility management organization report? *		List	Select the best match of the top level executive who's organization includes facilities monagement (and facility projects /other services reported in this benchmarking survey).								
ORG_STAFF	Facility Management Staffing Approach *		List	Select the option that best matches the approach for how you staff your facility maintenance and operations group.								
		UNITS OF MEASURE										
UNITS	Units of measure *		List	English units = square feet, acres, gallons, degrees F, etc.; Metric units = square meters, hectares, liters, degrees C, etc.								
CURR	Currency *		List	Select the currency used for your cost data.								
YEAREND	Data are for year ending *		Date	Enter the last day of the 12-month period used for reported costs (MM/DD/YYY format).								
		ORGANIZATIONAL METRI	cs									
0R0_UC01	Approximate number of customers		Number	Enter the approximate number of unique customer accounts. A combined utility with 10 electric only + 50 combined + 15 gas only, would = 75 customers.								



Easy to Use Excel Data Templates Data can be manually entered/edited in online forms or uploaded from Excel templates. Templates allow assembly of data by topic with clear DIY instructions and definitions of what to include. Direct reference to source data files is possible for advanced users and data can be easily downloaded for reference and re-loaded as many times as you wish.

Business Intelligence Reporting The Microsoft Power BI system is used to report the results allowing you to filter data and export presentation graphics based on your needs. The most popular charts show your position with respect to other organizations, and your 5-year trend vs. the group median. <u>See example</u>



Other charts show the practices you use vs. those most commonly used by others to let you identify potential actions you can take to accomplish your objectives.

Personal Support & Input In addition to the program documentation, you get personal phone and email support from Facility Issues on data questions, use of the templates, and use of the results. You can also participate in the monthly steering committee meetings to suggest refinements to make the program more useful. Custom support and supplemental services are available if you are just getting started or want help with data collection or interpretation of the results.

Learn more about the benchmarking program

Shared Practice and Networking Meetings


Equally valuable as the metrics is the ability to discuss "best practices" with Facility Managers at other utilities. IFMA has an annual conference and other meetings with general facility management content. The Utilities Council has national spring/fall meetings (typically 25-35 persons) that provide more industry-specific content and discussion. Facility Issues arranges WUG/EUG regional meetings (typically 8-15 persons) and monthly online meetings to supplement these opportunities (more on next page).



Regional Meetings The Eastern Utility Group_and Western Utility Group are regional winter/summer in-person meetings, hosted at a utility company. These 1½ day meetings typically include the opportunity to tour one of the host's facilities, and ample time for in-depth small group discussion and networking with your peers. Hear firsthand what others are doing and share lessons learned. <u>More Information</u>

Shared Practice Meetings & Surveys Facility Issues coordinates a 1-hour monthly online shared practice meeting. These meetings include short presentations on topics of interest, case studies, and open "town-hall" sessions where you can ask others how they are dealing with current issues you face. Registration page with example agenda

Most months there is also a short, shared practice survey and everyone who completes it gets the results. Benchmarking organizations can request a custom shared practice survey on topic of their choice.




The group tours a LEED Platinum operations center.

	2022 Monthly Survey / Shared Practice & Networking Topics	
Jan	Topics of Interest for 2022	
Feb	Environmental Leadership	
Mar	The 5 <u>C's</u> of Post Pandemic Management: How to Motivate, Engage, & Retain Your Best People	
Apr	Unlocking Workplace Purpose	
May	Metal Coatings for Asset Preservation, Cleanliness and Safety	
Jun	General Town Hall	
Jul	What KPIs are of most interest?	
Aug	Snow Removal & Landscaping Practices	
Sep	How Zero Waste Can Benefit Your Facility	
Oct	Case Study: Using PBI for Facility Project Status Tracking	
Nov	What to do when your FM systems go down	

Join our mailing list to get monthly notices about these meetings and surveys.

Free References





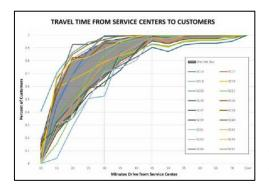
Related Services

The Facility Management Department is interested in feedback regarding your satisfaction with the services provide important to us. It will take approximately 5 minutes to complete this questionnaire.													
Please complete your survey today. Thanks f	or your assistance.												
1. Your workstation 🚍								e	xpa				
		IMPORTANCE											
	1	2	3	4	5	NA	1	2	3				
Configuration	•	0	0	0	0	0	0	0	0				
Size	0	0	0	0	0	0	0	0	0				
			0	0		0							

Occupant Satisfaction Survey Some organizations have Facility Issues survey their occupants' satisfaction as one measure of their performance. This can be very helpful in understanding the concerns of your employees and identify specific facility issues that need attention. <u>More information</u> and example.



Beyond Benchmarking → Facility Metrics & Scorecard Jump start your metrics with the same tools we use for the benchmarking to develop a custom facility scorecard that integrates all your facility data in a data model. Data update can be automated or done with templates that take just minutes. Access your easy to use scorecard from desktop or mobile device for KPIs, variance reports, ad-hoc queries, and forecasts. Options include one-time setup assistance, staff training, & ongoing support. More Information



<u>Strategic Facility Planning</u> Facility Issues can support your strategic facility planning with benchmarking metrics and our experience with utility operations.

In particular, location analysis is a key part of service center planning because each facility is part of an extensive network of field operations headquarters. Consolidation / decentralization and service center planning need to balance travel times with facility locations to have the right facilities in the right place for field work forces. <u>More Information</u>

About Facility Issues

Facility Issues provides benchmarking, metrics, and strategic planning services for selected industries. Many facility organizations are lightly staffed with analyst support and need some help getting started with benchmarking and other facility management metrics. We are a small firm with experience in the utility industry and can provide one-time project or ongoing support customized for your needs.

Schedule a chat with us about your situation